


GRP GUIDE















CONTENTS

Structural Beam Sections

Structures Roof Walkways Access Ladders Protective Screens
Stair Access Systems
Embankment Steps Grating Stair Access
Structural Walkways & Risers
Utility Walkways Floor Risers Raised Walkways Fixings
Structural Covers & Decking Pedestrian Trench Covers Vehicular Trench Covers Commercial Decks Chamber Covers Fixings and Accessories
Phenolic Fire Safety Flooring
Safety Handrailing Regular Duty Heavy Duty
Anti-Slip Sheets and Stair Tread
Testimonials and Case Studies



PAGE 17 **Pedestrian Trench Covers**



Vehicular Trench Covers PAGE 18













Phenolic Fire

Safety Flooring





PAGE 22




3 5678 **9**

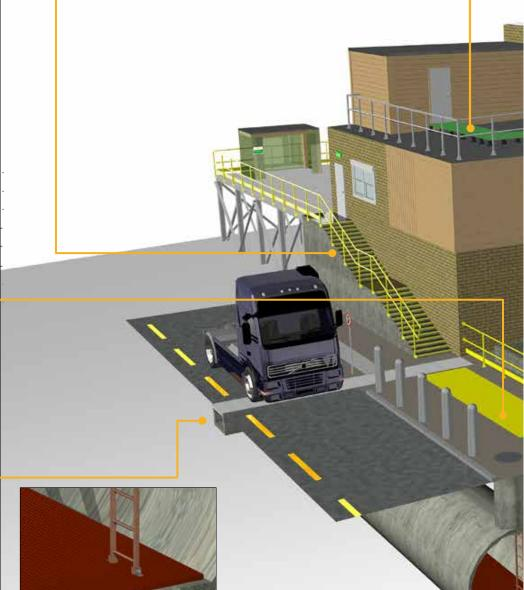
10 10

22 24

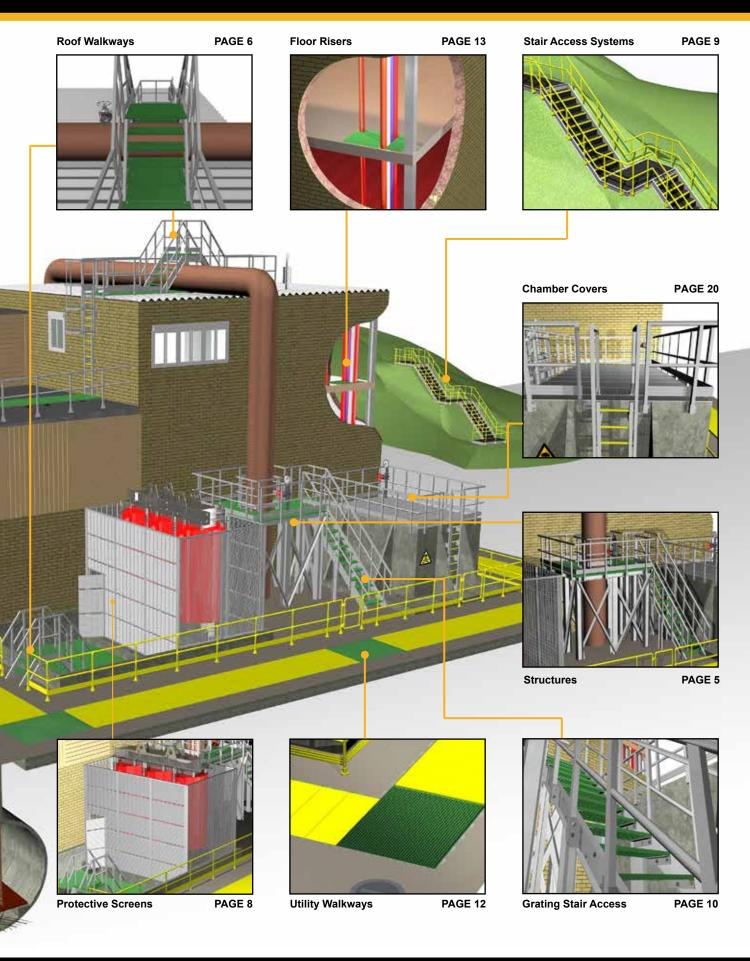
25 26

28 29











1

INTRODUCTION

At Kite we take great pride in being recognised as a market leader in the supply of Walkway and Handrail products. Our aim is to consistently provide our clients with quality products, a superior service, and an unparalleled buying experience.

We form strategic global partnerships which enable us to offer the latest innovations in GRP whilst maintaining a rigorous level of quality and a highly competitive pricing structure.

Whether a demanding lead time or complex product specification, Kite has the technical know-how and commitment to fulfill your requirements and exceed your expectations.



Mission Statement

To fulfil every customer requirement with honesty, integrity and quality service.

Vision

To be the preferred supplier of high quality industrial handrail, walkway and barrier products, components and systems, with a commitment to deliver simple, on time, excellent customer service and value for money.



Buy with Confidence...

- Quality products certified to the highest standards
- Wide product range, enabling the most effective solution
- Tailored delivery programmes ensuring a hassle-free experience
- Technical helpline our friendly and professional team are always happy to give you technical advice and product information
- ISO 9001, ISO 14001, OHSAS 18001 Certification













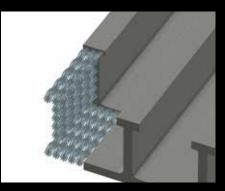
FRP COMPOSITE TECHNOLOGY

Composite products are now becoming more widely specified as the advantages of fibreglass reinforced plastic (FRP), also known as glass reinforced plastic (GRP), materials in particular are recognised by clients and contractors alike. Whilst traditional materials will always have their place, as the emphasis on speed and durability increase, FRP engineered composite products will become more and more mainstream for specific applications.

Kite employs two main processes for the production of its high quality FRP flooring, handrailing and associated products - Pultrusion and Moulding. Both processes use a combination of resin and pure glass fibres to produce 'thermoset' products, which means once fully cured; they are stable and cannot be re-shaped other than by machine processes. This combination of themoset resin and fibre reinforcement produces load-bearing properties that can be adapted to suit many applications illustrated in this guide.

The terms 'FRP' (Fibre-Reinforced Polymer) and 'GRP' (Glass Reinforced Plastic) can both be used to describe Kite Composite products. For this guide we have decided to use FRP for consistency.

For a point of clarity the term FRP could also be used to describe composites using reinforcements other than glass, such as carbon fibre or kevlar.




Pultrusion Technology

Pultrusion is an automated process of forming profiles of continual cross section. The process allows the production of structural profiles with comparatively high glass content¹, creating a product of extraordinary strength and resilience. The resultant profiles offer a combination of benefits and mechanical properties, which can, in some cases, exceed those of steel.

Pultruded items tend to offer the highest strength but that is normally unidirectional.

¹ Typically 60% glass content by weight



2

Moulded Technology

Moulded² products are made using a combination of resin and pure glass fibres - manually orientated within special moulds to produce a wide range of grating depths and mesh patterns.

Moulded panels are formed of a single-piece construction with bidirectional load-bearing properties, providing greater options for site cutting and fabrication.

² Typically 30-35% glass content by weight

Resin systems

Isophthalic Polyester

A high quality industrial grade which is standard on the vast majority of our product range. It features high levels of chemical resistance¹ and fire retardancy².

Orthophthalic Polyester

A general purpose economic resin with good corrosion and chemical resistance¹ that is standard for FRP Grating mini mesh range to suit less harsh environments.

Vinylester*

Enhanced chemical resistance, higher operating temperature and increased fatigue resistance.

Phenolic*

Enhanced fire and smoke properties³, for use in areas where fire resistance, low smoke and toxicity are important factors, such as rail tunnels and offshore platforms. ¹ Please contact our sales team for further information on our Chemical Resistance guide.

² Fire retardant and self-extinguishing with spread of flame to ASTM E-84 Class 1, 25 or less and BS476 Pt7 Class 2.

³ BS476 Class 0, bs6853 d8.4

*Available to special order only











CALL KITE FOR TECHNICAL SPECIFICATIONS & DATA SHEETS





STRUCTURAL BEAM SECTION

3 Kite offer a range of FRP sections made using pultruded technology that has a range of applications typically to replace steel or wood. Weighing up to 50% less than the equivalent steel, FRP Profiles offer equivalent performance for considerably less weight. This results in major cost savings due to more economical transportation, handling and on-site fitting. Supplied as single profiles, flat pack or pre-fabricated structures anywhere in the world, FRP Profiles are fast becoming the material of choice for structures, roof walkways, ladders, protective screens, cable trays and much, much more.

Applications

- Work / Public Platforms
- Sub Floor Platforms
- Bridge Decking / Structures
- Ladders / Stair Cases
- Cable Trays
- Protective Screens

Features

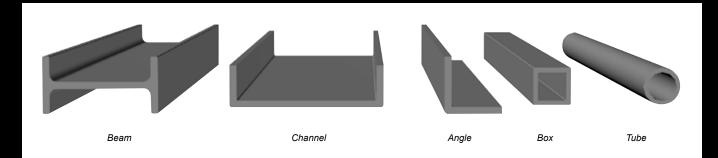
- Corrosion Resistant
- High Strength / Low Weight
- Non Conductive
- Fire Resistant
- UV Resistant
- 25 Yr Warranty / 60 Yr Life Span

Benefits

- Suitable For Harsh Environments
- Ideal For Manual Handling
- Suitable For High Voltage Areas
- Suitable For Fire Escapes
- No Painting
- Fit and Forget

Standard Range

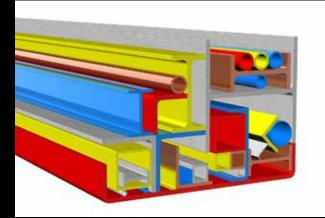
FRP Profiles are stocked in various sizes in the shapes shown below and produced using Isophthalic Polyester resins with reinforcements for resistance to harsh environments.



Custom Range

A wide range of alternative profiles are available by special order to provide cost effective, lightweight solutions for virtually every common application and project, with reasonable lead times.

Custom profile shapes can be produced to meet strict specification, dimension and performance requirements for items such as cable trays, rail point anti-freeze protection and trough lids.

















FABRICATION METHODS

Fabrication methods used with conventional materials can also be used with FRP Profile. The most common form of connections are made by mechanical fasteners. Bonded joints are also an option and selection of the appropriate method will depend on the:

- Distribution of loads within the assembled structure
- Necessity to disassemble the structure components at a later stage
- The environmental conditions during fabrication
- The environment in which the assembled structure will be used

Bolted connections

Bolted connections are the most common method of jointing FRP Profile. Stainless steel (or galvanised) nuts and bolts are used, with washers larger than usual to reduce local compressive

stresses. It is good practice for the bolt to be a tight fit in the hole as this substantially reduces local stresses. It is also



important that the bolt shank length (unthreaded) is sufficient to avoid threaded sections within the thickness of the joint materials.


Typical bolt separation distances are:

- Bolt dia x 3 from end of profile/x 2.5 from edge of profile/x 5 bolt centre to centre
- In certain circumstances, FRP nuts, bolts and washers can be specified to suit aggressive environments or for electrical isolation.
- Due to the transverse mechanical properties of Pultruded profiles, the following connections should be avoided.

Rivets

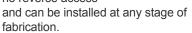
Stainless steel and aluminium riveting is a very effective method of joining FRP Profiles. Pop-rivets are commonly used in conjunction with back washers to help distribute and minimize local

stresses. The assembly should be designed so that the rivets are not in tension.



Captive Inserts

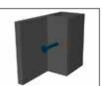
Captive Inserts are a fast, blind fixing system suitable for use with all materials. They are of particular use when there is no reverse access



Screw Connections

Self-tapping screws can be used successfully in

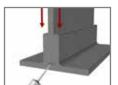
many applications involving mechanical connections when high-strength fasteners are not required. Self-



tapping screws may also be used in combination with adhesives.

Bonded Joints & Preparation

Structural adhesives distribute stress more evenly and are used successfully to join FRP Profile



and for sealing joints and exposed surfaces. Exceptional bonds can be obtained as long as the joint is designed to avoid excessive peeling stresses, the surfaces are properly prepared and the correct adhesive is used. Epoxies and toughened acrylics are suitable for use with FRP Profiles.

Preparation

To achieve an optimum bond, the surfaces must be degreased with a suitable solvent. The bonding areas must be abraded until the surface gloss is removed then cleaned of dust and degreased again. The adhesive should be mixed and applied according to the manufacture's recommendations. The bond area should be clamped or mechanically fastened to maintain bond pressure and to ensure that there is no movement until the adhesive has fully cured.

Assembly Methods

Almost all assembly methods used for wood, aluminium, steel or other materials can be adopted to assemble FRP Profiles. The following techniques should be followed:

- Router bits and saw blades should be diamond-coated.
- Carbide tipped drill bits. Speeds should take whole size and thickness into consideration.
- Counter support is necessary when drilling hollow profiles.
- A medium course grinding wheel is preferable to the finer grades.
- 'Lag' screws/bolts are not recommended for fastening FRP Profile.
- Punches work better with a slight sheer edge.
- Solvents, such as methylene chloride or acetone should be used to prepare surface for bonding.

It is good practice to seal all exposed edges with a suitable resin sealant.

PlanetMark











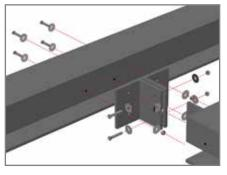


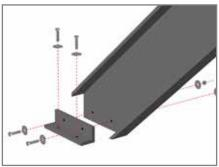
STRUCTURES



Bespoke structures can be developed to accommodate existing infrastructure and obstacles

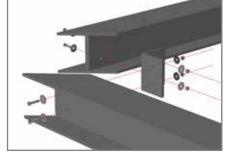
Ideal choice in corrosive and hard to access environments where strength and low weight are key

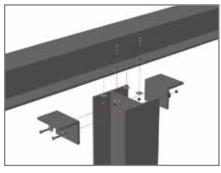




Illustrations to show simple fabrication of components to form structures








Accreditation









T. 0131 333 4413 | E. SALES@KITEGROUPLTD.COM | WWW.KITEGROUPLTD.COM 19 Bankhead Drive, Sighthill Industrial Estate, Edinburgh, EH11 4DW Mosdec House, Moston Road, Sandbach, Cheshire CW11 3HL

*

Constructionline

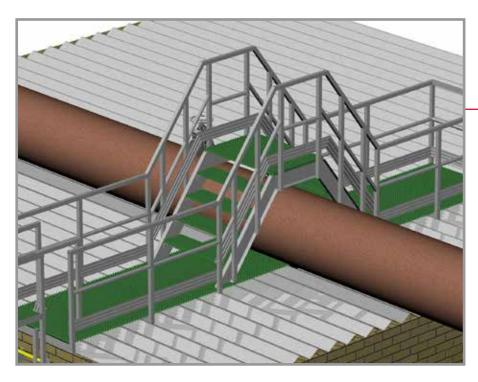







6

ROOF WALKWAYS





Grey FRP Grating walkway featuring FRP Profile support system



Grey FRP Grating walkway incorporating safety handrail



High visibility yellow FRP Grating Mini-Mesh walkway





PlanetMark Constr











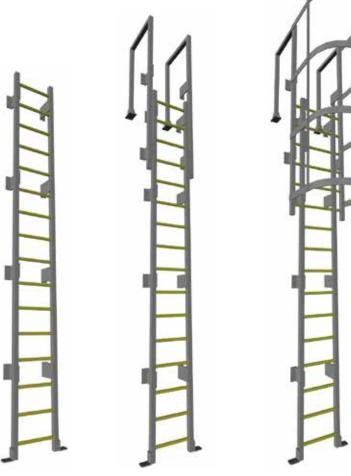


ACCESS LADDERS





Illustration to show how access to a roof can be gained safely using a ladder system incorporating a safety cage and walk through




Basic wall mounted ladder

Ladder incorporating safety walk through module



safety cage and walk through modules



Kite's FRP Access Ladders are manufactured using fibreglass pultruded profiles which are lightweight, chemical resistant and are easily installed to provide solutions for vertical access.

They can be supplied in any specification to any length up to 6 metres and can be equipped with safety cages and walk throughs.

The access ladder stringers are pultruded for maximum strength and the ladder rungs have an anti-slip surface. The rungs are both mechanically jointed and epoxy glued for long term durability and safety.

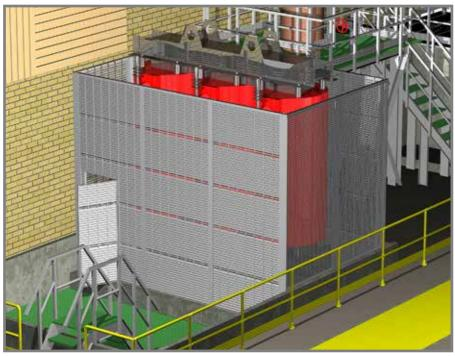
Flexible high performance ladder systems for safety and longevity



Bespoke specifications such as long lengths available to order

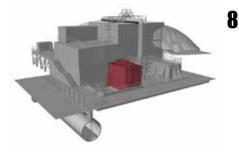


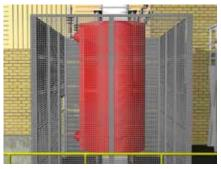
PROTECTIVE SCREENS



Protective Screen system incorporating safety door and featuring both louvred panels for security and safety to front and Open Grid for easy inspection to side.

FRP high strength, lightweight & strong systems for security of contents, yet allowing for visual inspection and ventilation, providing a non-conductive protective barrier with no metallic parts to touch.






Open Grid system allows visuals checks

Open Grid

R





Open grid system ideal to screen items at height and to blend with walkway floor grating

Accreditation SSIP





STAIR ACCESS SYSTEM

FRP STAIR COVERS & FRP STAIR GRATING 9

Providing safe stair access for both the public and to works staff is a priority aim for many companies. Our ground breaking pultruded FRP rapid install stair system is ideal for use on embankments to provide safe access to works staff and also to passengers in the event of evacuation. It is designed as a modular system allowing the contractor huge flexibility both at the design stage and also on-site and features an anti-slip solid surface to cater all types of footwear.

FRP Stair Grating is also very versatile and features a quartz embedded anti-slip gritted surface with an open mesh FRP finish to allow light transmittance and major weight savings. Both products are precision engineered and feature permanent hi visibility strips on each stair nose for maximum pedestrian safety. The products can be manually handled and are available on short lead times to provide maximum workability on and off site allied to fast installation.

Applications

- Embankments
- Road Access Points
- Field Access
- Signal Boxes
- Work Platforms
- **Temporary Access**

Features

- High Strength To Weight Ratio
- Bespoke Construction
- Pre-Fabricated
- Corrosion Resistant
- Easy To Install With Minimal Plant
- Assembled In Modules

Benefits

- Modular Systems / Rapid Installation
- Design Flexibility
- Saves On Possession Times
- Can Be Used In Harsh Environments
- Ideal For Manual Handling
- **Temporary & Permanent Applications**

Product Range

FRP Stair Covers - Embankment Steps

FRP Stair Grating - Grating Stair Access



- **Embankment Stairs**
- Solid Treads
- No Sub-Structure

- Stair Access For All Purposes
- **Open Mesh Treads**
- **Provides Sub-Structure**

CALL KITE FOR TECHNICAL SPECIFICATIONS & DATA SHEETS





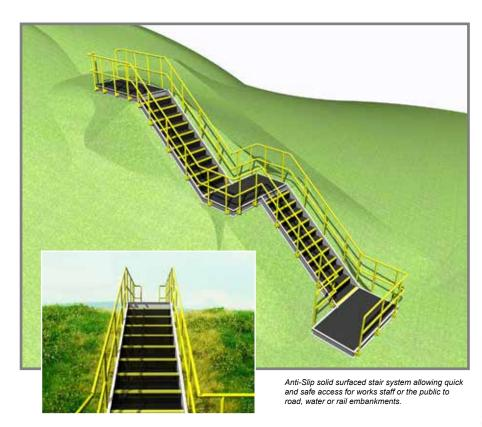


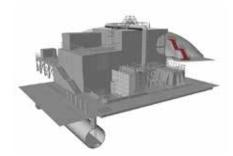




10

FRP STAIR COVERS





FRP Stair cover is a ground breaking pultruded FRP rapid install stair system ideal for use on embankments to provide safe access to works staff and also to members of the public in the event of emergency. It is designed as a modular system allowing the contractor huge flexibility both at the design stage and also on-site and features an anti-slip solid surface to cater all types of footwear.



FRP STAIR GRATING


FRP Stair Grating is very a versatile, moulded structural walkway and features a guartz embedded anti-slip gritted surface with an open mesh FRP finish to allow light transmittance and major weight savings.

It is precision engineered and can feature permanent hi visibility strips on each stair nose for maximum pedestrian safety.



Up and over stair system to reduce the possibility of safety issues on utility premises

111



FRP components designed and fabricated for permanent or temporary installations











0131 333 4413 | E. SALES@KITEGROUPLTD.COM | WWW.KITEGROUPLTD.COM 19 Bankhead Drive, Sighthill Industrial Estate, Edinburgh, EH11 4DW ch, Cheshire CW11 3HL



STRUCTURAL WALKWAYS & RAISERS

íí FRP GRATING

FRP Grating is a highly engineered open mesh structural flooring system manufactured using advanced composite technology. It features one of the highest degrees of slip resistance ever measured for a walking surface and can be used in a variety of internal and external applications to replace steel, metal or wood.

Applications

- Industrial Flooring
- Walkways
- Platforms
- Assembly Lines
- Wash Bays
- Work Stations
- Stairs
- **Riser** Flooring

Stocked in Green,

Grev or Yellow

Offshore Platforms

FRP Grating Range

Standard Moulded Grating

Multi-Directional Walkways

Product Selector

Standard Moulded Grating

Ultimate Anti-Slip Performance

Meets BS EN14122 Category A




- Anti-Slip Surface
- High Load Capacity
- Easy installation
- Lightweight
- **Corrosion Resistant**
- Fire Retardant
- Impact Resistant
- Low Maintenance
- Non Conductive

Mini Mesh Moulded Grating

Benefits

- Prevents Slips, Trips And Falls
- Can Replace Steel
- No Specialist Equipment Required
- Can Be Man Handled
- Can Be Used In All Environments
- Break Out Of Fire Unlikely
- Suit Heavy Industrial Environment
- Lower Life Cycle Costs
- Eliminates Risk Of Electrocution




- - Prevents Small Objects Falling Through

Mini Mesh Moulded Grating

Product	Length (mm)	Width (mm)	Open Hole Size (mm)	Weight Kg ²	
Type 14	3007	1007		10.5	
Type 14	4047	1247		10.5	
Type 22	3007	1007		15.0	
Type 22	4047	1247	12	15.0	
Type 30	3007	1007	12	18.3	
Type 30	4047	1247		10.5	
Tune 20	3007	1007		22.0	
Type 38	4047	1247		23.0	

Pultruded Grating



- Uni-Directional Walkways
- High-Load Bearing Areas
- **Cover Large Spans**

Pultruded Grating


Product	Length (mm)	Width (mm)	Open Hole Size (mm)	Weight Kg ²		
Type 25	3000	1000		12.2		
1906 20	3660	1220		12.2		
Type 30	3000	1000		12.6		
Type 30	3660	1220]	12.0		
Type 38	3000	1000		16.2		
Type 30	3660	1220		10.2		
Type 50	3050	1020		20.0		
Type 50	3660	1220	12	20.0		
Type 50но	3050	1020] 12	43.5		
Type 30HD	3660	1220		45.5		
Туре 63но	3050	1020		53.0		
Type 03HD	3660	1220		35.0		
Type 75	3050	1020		45.65		
Type 75	3660	1220]	45.05		
Туре 100но	3050	1020		79.5		
Type TOOHD	3660	1220		79.5		

Type 13 45 5.8 1220 1000 1220 Type 25 12.3 32 1000 Type 30 32 14.6 1220 Type 38 32 19.5 1220 1020 Type 50 42 23.5 1220 Туре 50но 28 42.0 1220 1020 54.0 Туре 63но 28 1220

- Trolley / Wheelchair Access
- - Meets BS EN14122 Category B



UTILITY WALKWAYS




Moulded FRP Grating green structural walkway allowing safe passage above trench carrying surfaces that require ventilation



Pultruded FRP Grating Type 38 in hi visibility yellow providing maximum load capacity on wash bay platform in single direction



Standard Moulded FRP Grating Type 13 used as an anti-slip open mesh topping for existing structure



FRP Grating is an anti-slip composite floor grating system constructed from fibreglass as an ideal and cost effective alternative to traditional floor grating materials like mild steel, stainless steel grating, aluminium or wood.

FRP Grating grid flooring is durable, lightweight, chemical and corrosion resistant which makes it ideal for the industrial, chemical, construction and shipping industries.

It is non-sparking and non-conductive, light weight easy to handle with the ability to be cut and shaped using simple battery powered hand tools and is offered in moulded square mesh or pultruded rectangular mesh format.

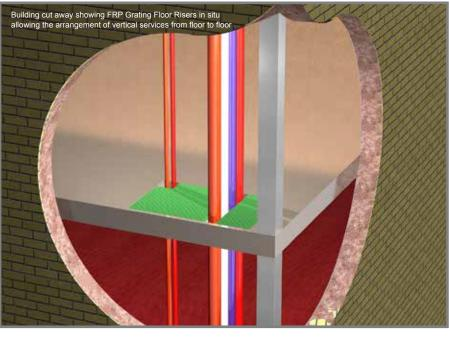



Standard Moulded FRP Grating Type 30 can be used for a wide number of applications where strength and longivity are critical such as this partially submerged waste water treatment plant

One of the Highest Slip Resistances Ever Measured



FLOOR RISERS





Reinforcing framework such as FRP Profile is recommended to ensure structural integrity of FRP Grating Floor Risers

Lift Risers


FRP Grating Lift Risers are often specified in order to provide a safe working environment prior to the fitment of lift equipment. Lift Riser decks can feature temporarily on each floor level and permanently at the top of the lift shaft for safe maintenance and inspection.




FRP Grating Lift Risers can be installed on each floor during the build to provide worker safety on-site; they can then be cut to suit permanent riser shaft equipment or services



Image showing Mini Mesh FRP Grating Type 38 in place prior to fitment of vertical services which would be cut and reinforced to suit



Close up showing service pipes through Service Riser deck



Service Risers

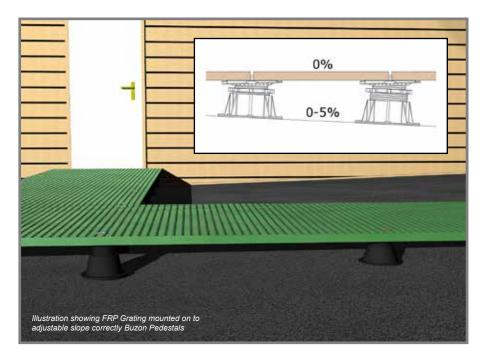
FRP Grating Service Risers can be installed following form work removal as the risers form part of the general floor plate. The mesh size (12mm) of the service riser floor grating ensures that a traditional ply covering is not required. Service penetrations can be cut into the riser grating in the permanent location.



Top of lift shaft fitted with steel frames and fixed within a concrete slab and then decked with Mini Mesh FRP Grating Type 38 Lift Risers to prevent falls and loss of equipment tools during the build process and/or during routine maintenance




RAISED WALKWAYS



Sloped

Quite often an existing sub-flooring substrate is not level but a level walkway is required for safe pedestrian access. Raised Walkways featuring FRP Grating can be specified that allow the finished walkway to be level using adjustable pedestals. These pedestals can also be used to provide a fall for drainage or other purposes as necessary.






Installation featuring slope correcting Pedestals to provide level walking surface





Illustration showing fixing detail and appearance from above surface



FRP Pedestals can be used to raise walkways to a specified height using multi headed fixing systems. This illustration features a double headed pedestal capable of joining panels together securely.

Level


Raised Walkways are often required for areas subject to flooding or other liquid contamination. Various solutions are available to provide safe, raised walkways including anti-slip surfaces. Single, double and quad headed pedestals cater for a multitude of applications.



Wide range of pedestals available


FIXINGS

A wide range of fixing solutions are available to cater for the huge number of applications that our Structural Walkways 15 and Risers are suited to. These are as follows:



Dome	ome Headed Recessed Clips																
		Stand	dard N	Nould	led G	rating	J			Mesh d Grat		Pultruded Grating					
	13	25	30	38	50	50 нр	63нр	14	22	30	38	25	28	50	63нр	100но	
Small	×	×	×	×	×	×	×	\checkmark	\checkmark	\checkmark	\checkmark	×	×	×	×	×	
Large	~	\checkmark	\checkmark	\checkmark	✓	\checkmark	 Image: A start of the start of	~	\checkmark	\checkmark	√	~	\checkmark	✓	\checkmark	\checkmark	

Square Recessed Clips



		Stand	dard N	Nould	ed G	rating	I		Mini I ulded			Pultruded Grating					
	13	25	30	38	50	50 нр	63нр	14	22	30	38	25	28	50	63нр	100 нр	
Small	×	\checkmark	✓	✓	×	×	×	×	×	×	×	×	×	×	×	×	
Large	\checkmark	×	×	×	✓	×	×	×	×	×	×	×	×	×	×	×	

Features

- Direct fix to substrate
- Domed shape reduces trip hazard Heavy Duty Fixing Clip
- Cost effective .
- Countersunk Head / Captive Nut
- compatible (M8 Large, M6- Small) Large 5mm / Small 3mm Proud

Features

- Direct fix to substrate
- Heavy Duty Fixing Clip
- Compatible with various fixing systems including: Anchors, Through Bolts, Resin Anchors, Self Drilling Screws, Captive Nut, Hex Head
- Recessed design only 1.5mm Proud

0	Sn
	La

M Cli	р																	
		Stand	dard I	Mould	led G	Grating	J		Mini ouldec			Pultruded Grating						
	13	25	30	38	50	50 нр	63нр	14	22	30	38	25	28	50	63нр	100но		
Small	~	\checkmark	✓	✓	×	×	×	~	✓	\checkmark	\checkmark	×	×	×	×	×		
Large	×	×	×	×	~	✓	<	×	×	×	×	√	✓	√	\checkmark	\checkmark		

Features Direct fix to substrate

- Suits all Mini Mesh with a hole size of 12x12 M6 Bolt Soc Cap Head compatible
- Recessed design only 1.5mm Proud

G Clamp

1	
10	

	Stand	dard I	Mould	led G	rating	I		Mini I uldec			Pultruded Grating						
13	25	30	38	50	50 _{HD}	63 _{HD}	14	22	30	38	25	28	50	63нр	100н		
×	\checkmark	\checkmark	\checkmark	√	×	×	×	\checkmark	√	√	×	×	×	×	×		

Features

- Non structural panel to panel joining system
- Suitable for temporary floor systems
- M6 Bolt Soc Cap Head compatible

J Clamp

-			
15		20	
		-	

		Stand	dard I	Mould	led G	Grating	J		Mini uldec			Pultruded Grating					
	13	25	30	38	50	50 _{HD}	63нр	14	22	30	38	25	28	50	63нр	100н	
Small	×	✓	\checkmark	✓	×	✓	\checkmark	√	\checkmark	√	\checkmark	×	×	×	×	×	
Large	\checkmark	×	×	×	✓	×	×	×	×	×	×	×	×	x	×	×	

Channel Clamp

	Stand	dard I	Nould	ed G	rating	J			Mesh I Grat		Pultruded Grating						
13	25	30	38	50	50 _{HD}	63нр	14	22	30	38	25	28	50	63нр	100нс		
√	\checkmark	✓	\checkmark	✓	\checkmark	\checkmark	~	\checkmark	\checkmark	\checkmark	\checkmark	\checkmark	✓	\checkmark	√		

Features

- Friction fixing clamp Used where direct substrate fitting with
- Bolt/Screw is not permitted
- Does not require tightening from underneath M8 Bolt Thread compatible
 - M8 Square Nut essential

Features

- Friction fixing clamp
- Structural panel join Used where direct substrate fitting
- with Bolt/Screw is not permitted M8 Bolt Thread compatible
- M8 Square Nut essential

- **Features** Adjustable fixing clamp
- Structural panel join
- Surface fixing solution
- Does not require tightening from underneath
- Used where direct substrate fitting with Bolt/Screw is not permitted M8 Bolt Thread compatible
- M8 Square Nut essential

|--|

		Stand	dard N	Mould	ed G	rating	J		Mini I uldec			F	Pultru	ded (Gratin	g
	13	25	30	38	50	50 нр	63нр	14	22	30	38	25	28	50	63нр	100нр
	\checkmark	✓	✓	\checkmark	✓	✓	 Image: A start of the start of	~	\checkmark	✓	✓	\checkmark	√	✓	✓	\checkmark

Further fixing solutions are available on request.

T. 0131 333 4413 | E. SALES@KITEGROUPLTD.COM | WWW.KITEGROUPLTD.COM 19 Bankhead Drive, Sighthill Industrial Estate, Edinburgh, EH11 4DW

Mosdec House, Moston Road, Sandbach, Cheshire CW11 3HL





KITE SOLID TOP

16

Kite Solid Top is a precision engineering high capacity heavy duty structural flooring slab designed to replace heavy concrete. It's light weight design dramatically reduces the cost of installation and maintenance as well as transport.

Applications

- Trench Covers
- Industrial Flooring
- Work Platforms
- Tank Covers
- Service Duct Covers
- Commercial Decking
- Bridge Decking
- **Balcony Flooring**

Features

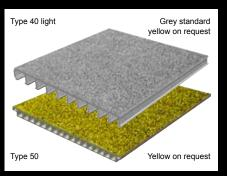
- High Load Capacity
- Low Weight
- **Corrosion Resistant**
- Fire Retarded
- Anti-Slip Surface
- Impact Resistant
- Lifting Eye Options
- Lockable
- **Rubber Gasket Options**

Memory Deflection

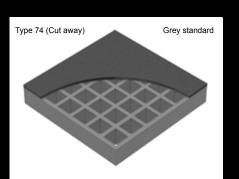
Benefits

- Up to 11.5 T SWL
- 2 Man Lift
- Use In Harsh Environment
- Unlikely To Flame
- Reduces, Slips, Trips And Falls
- Suit Harsh Environments
- Regular Maintenance Easy
- Conceal Valuable / Fragile Items
- Liquid Sealable
- Won't Fail Due To Cracking

Kite Solid Top Range Putruded

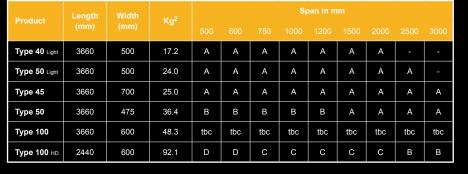


- Ultimate Strength / Span
- Suits Liquid Seal Applications
- Inter-Connecting Details



- Multi-Directional Strength
- Suits Curves, Small Areas
- Large Panel Available

CALL Kite For te ChniCAL specificAtion s & DAt A sheets



Moulded

Product	Length	Width	Kg ²				Sp	ban in m	ım				
Product			r.g-	500								3000	
Type 30 Light			24	А	А	-	-	-	-	-	-	-	
Type 43 Light				30	А	А	A	-	-	-	-	-	-
Type 55 Light	3000mm			34	А	А	A	A	-	-	-	-	-
Type 18	Up to 3660mm		19	A	А	-	-	-	-	-	-	-	
Type 50			44	В	В	А	A	А	-	-	-	-	
Type 74			76	В	В	В	В	В	В	A	A	-	

Other items available on request

BS EN 124 Load Classifications

Classification	Code	Working Load	Ultimate Load
Class A	A15	5kN	15kN
Class B	B125	50kN	125kN
Class C	C250	65kN	250kN
Class D	D400	108kN	400kN





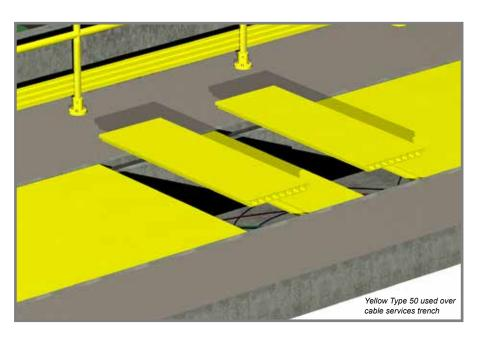









PEDESTRIAN TRENCH COVERS






KiteSlab installed at electrical sub-station



Pultruded through a die, Kite Slab exhibits an incredible strength to weight ratio producing a composite flooring structure that is rigid, strong, lightweight, non-corrosive, durable and maintenance free with an anti-slip surface.



Designed to allow simple install and removal



Slabs can be cut on site or in factory to suit exact dimensions

T. 0131 333 4413 | E. SALES@KITEGROUPLTD.COM | WWW.KITEGROUPLTD.COM 19 Bankhead Drive, Sighthill Industrial Estate, Edinburgh, EH11 4DW Mosdec House, Moston Road, Sandbach, Cheshire CW11 3HL






Ξ



VEHICULAR TRENCH COVERS





Alternate colours for high visibility in poor weather conditions



Allows safe movement of vehicles around utility plants



Suits new build or concrete replacement projects

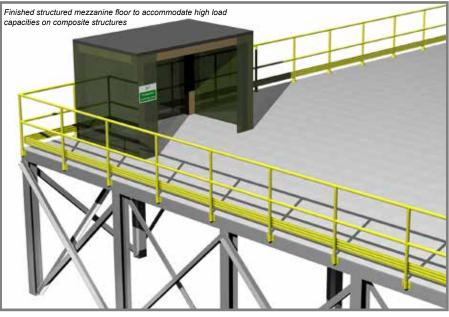
Kite Slab has been engineered as a concrete lid replacement system. The covers are designed to deflect slightly preventing failure due to cracking whilst retaining lightweight characteristics.





19


COMMERCIAL DECKS



Stadium flooring is typically produced using plywood, but following extensive testing Kite Slab has been chosen for prestigious projects including RDS Stadium in Dublin. The flooring between each row of seats will now last for up to 25 years as opposed to the 2-3 years of the previous materials.

Stadium flooring panels in situ - Type 18





Specialist profiles can be developed to suit specific projects such as this stadium flooring panel



commercial decks on applications such as balconies, studio flooring or mezzanine floors. The combination of lightweight design, anti-slip surface, fire and corrosion properties means the scenarios for its use are endless.



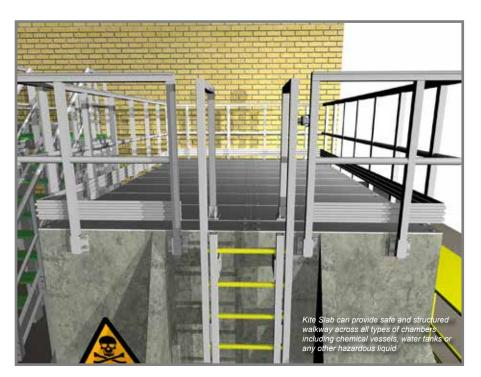



Corners or curves can be dealt with easily

Kite Slab provides a safe finished floor system in one fell-swoop




CHAMBER COVERS





Kite Slab can be specified as the finished floor system for almost any type of chamber, above and below ground. Neoprene sealing strips can be used to reduce the release of odours and ingress of water. Hinged panels and lifting eyes can be incorporated into the covers to allow regular maintenance or inspection access.




Lifting eye and key in situ to remove slabs for maintenance or access

20



Cut away revealing I Beam FRP Chamber Cover supports

Kite Slab and FRP Profile provide corrosion resistant load-bearing covers to all types of chambers, chemical vessels and water tanks, particularly where environmental conditions are unsuitable for steel covers.





Typical fixing detail using dome head washer




21

FIXINGS & ACCESSORIES

A wide range of fixings and accessories are available to cater for the huge range of applications that our Structural Covers and Decking can be used for. The main one's are below.

Shallow Recessed Collar



	uded ght		Pultr	uded		Мо	ulded L	ight		Moulde	d
40 Light	50 Light	40	50	100	100 нр	30 Light	43 Light	55 Light	18	50	75 нр
~	 Image: A start of the start of	>	 Image: A start of the start of	√	 Image: A start of the start of	~	\checkmark	 Image: A start of the start of	×	√	×

Features

.

- Flush Surface Clip
- Direct fix to substrate Regular Duty (Pedestrian)
- M8 Head Compatible

28.				
19	1			l
			0.	
	1	-		

Deep Recessed Collar

	Pultruded Light			Pultruded			ulded L	ight	Moulded			
40 Light	50 Light	40	50	100	100 _{HD}	30 Light	43 Light	55 Light	18	50	75но	
×	×	×	\checkmark	\checkmark	 Image: A start of the start of	×	×	 Image: A second s	×	\checkmark	 Image: A start of the start of	

Features

- Heavy Duty (Vehicular)
- Flush Surface Clip
 Direct fix to substrate
- M12 Head Compatible
- . . .



Dome Head Washer Large/Small

	Pultr Liç			Pultr	uded		Мо	ulded L	ight	Γ	Moulde	d
	40 Light	50 Light	40	50	100	100 _{HD}	30 Light	43 Light	55 Light	18	50	75 _{HD}
Small	~	 Image: A start of the start of	~	\checkmark	√	×	~	\checkmark	~	√	√	×
Large	 Image: A start of the start of	 Image: A start of the start of	~	✓	 Image: A start of the start of	×	~	\checkmark	 Image: A start of the start of	~	√	×

Features

- Regular (Small) and Heavy Duty (Large)
- Domed Hold Down Clip (3mm Proud)
- Direct fix to substrate
 Domed shape prevents trip hazard
 - M6/M8 Countersunk Head Compatible


Lifting Eye & Key



Pultruded Light 40 Light 50 Ligh			Pultr	uded		Мо	ulded L	ight	Moulded			
40 Light	50 Light	40	50	100	100 _{HD}	30 Light	43 Light	55 Light	18	50	75нр	
 Image: A second s	√	 Image: A second s	✓	✓	 Image: A start of the start of	 Image: A second s	 Image: A second s	 Image: A start of the start of	 Image: A start of the start of	✓	✓	

Features

- Provides manual panel lifting for easy access
- Eyes fabricated in accessible positions to suit application and lifting key dimensions
- 2 No. Lifting Eyes required as standard (depending on panel length)
- 4 No. Lifting Eyes required for heaviest panels



Com	propoi	on Li	auid	Soal
COIII	pressio		quiu	Jeal

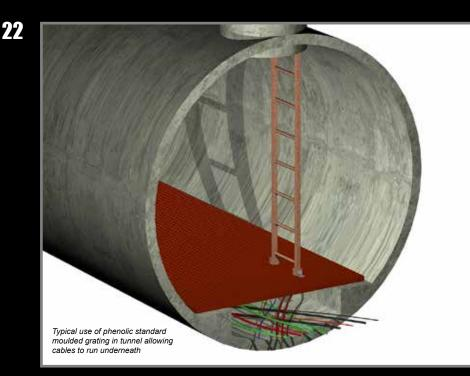
Pultr Liç			Pultri	uded		Μοι	ulded L	ight	١	Moulde	d
40 Light	50 Light	40	50	100	100 _{HD}	30 Light	43 Light	55 Light	18	50	75 нD
 Image: A second s	 Image: A start of the start of	~	\checkmark	√	~	~	√	 Image: A start of the start of	~	\checkmark	✓


Features

- Provides water proofing to protect
- trench contents Provides odour control
- Used where panels join and on substrate
- Fixings required for compression seal to be most effective



PHENOLIC FIRE SAFETY FLOORING





Use of phenolic pultruded grating in pipeline tunnel providing maintenance access for staff

Specific FRP Grating and Kite Slab structural walkway products are available with a Phenolic resin system. This higher specification resin provides superior performance in applications where fire retardance and low smoke and toxicity are important factors such as walkways, drainage and catchpit covers in tunnels or offshore platform walkways (USCG level 2).

Applications

- Tunnels
- Offshore Platforms
- Underground Rail Networks
- Fire Escape Walkways Routes e.g. Ships

Features

- Low Spread of Flame, Low Smoke and Toxicity
- Low Thermal Conductivity
- Integral Fire Resistant Properties
- High Operating Temperature
- USCG L2 Certified
- Wide Product Range

Benefits

- Reduced Risk To Personnel In Event of Fire vs. Other Resins
- Reduced Risk of Spread of Fire vs. Metals
- No Specialist Coatings Required
- Wide Range Of Applications to 200°C
- Load-Bearing After Fire (USCG L2)
- Solid Surface Or Open Mesh

Tunnels

Kite phenolic resin products meets the requirements of BS6853 and BS476 Class 0 and are registered for use within the London Underground.



GAIL Kite FoR te ChniCAL sPecificAtion s & DAtA sheets



US COAST GUARD 12 APPROVED PHENOLIC GRATINGS

US Coast Guard Level 2 (USCG L2) Phenolic pultruded and moulded gratings provide the superior solution for decks, platforms, stairways, and walkways that require high levels of resistance to fire and smoke and toxic gas emissions. USCG L2 Phenolic grating products are manufactured to the highest quality standards, from a fiberglass reinforcement and phenolic resin system.

Pultruded and moulded phenolic fiberglass gratings that are US Coast Guard Approved, meeting Level 2 structural integrity in accordance with USCG PFM 2-98. Phenolic fiberglass grating products are often specified in applications where safety from fire is a concern because of their extremely low flame spread and smoke index, often in offshore applications.

U.S.C.G. Pultruded **Fiberglass Grating**

Advantages:

- High uni-directional strength
- Available in panels up to 6000mm x 1000mm



U.S.C.G. Moulded **Fiberglass Grating**

Advantages:

- One piece construction
- **Bi-directional strength**
- Easy fabrication

514













0131 333 4413 | E. SALES@KITEGROUPLTD.COM | WWW.KITEGROUPLTD.COM 19 Bankhead Drive, Sighthill Industrial Estate, Edinburgh, EH11 4DW dec House, Moston Road, Sandbach, Cheshire CW11 3HL

23



SAFETY HANDRAILING

FRP HANDRAILING

24

When opting for a composite walkway, it is very often most logical to opt for a similarly heavy duty and complimentary low maintenance safety railing system so that the sub-structure, walkway, treads and railings all have 60 years design lives. There are two versions of FRP Handrailing - Regular Duty and Heavy Duty, both allowing the installer to benefit from simple construction and both allowing users to benefit from the surfaces being warm to the touch, non-sparking, non-corrosive and non-conductive. The regular duty system offers maximum flexibility for the most bespoke of projects using pultruded components whereas the Heavy Duty system uses compression moulded components that are not only flush fit but are also modular and of a flush push fit design. It is also designed to withstand 0.74kN Heavy Load classifications at up to 1.5m spans making it ideal for areas where regular two way traffic can develop. What's more, both systems can be specified in safety yellow or grey colours that are unlikely to need painting or staining and will not need galvanising.

Applications

- Platforms
- Walkways
- Stairs
- Ramps
- Fire Escapes
- Roof Walkways
- Bridges
- Maintenance Bays

Regular Duty

- Wash Bays
- Work Stations

Product Range

Features

- Corrosion Resistant
- Not Cold To Touch
- Security Fixing Options
- UV Stable
- DDA Compliant
- Lightweight
- Non Conductive
- Fire Retardant
- Long Lasting

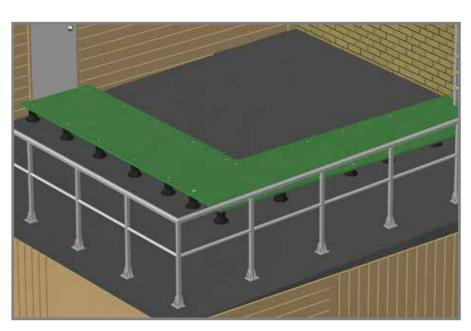
Benefits

- Low Maintenance
- Meets Safety Standards
- Theft Proof
- Retaining Colour And Strength
- Equalities Act Friendly
- Easy To Assemble / Easy To Transport
- Use In High Voltage Areas / Anti-Static
- Fire Escape Usage / Bs476 Part 7
- BS6399-1 & BS6180 Approved

Heavy Duty



KITE REGULAR HANRAILING SYSTEM



Components:



Tube





Kick plate



Red was chosen for this major supply of regular handrailing at Cleveland, Potash



Service or temporary walkway access can be made safer with the use of Kite Safety Handrailing



The Regular Handrailing system is constructed from fibreglass pultruded profiles and offers maximum design flexibility. Non-conductive, high strength, low weight with low maintenance are a few key benefits that are consisted regardless of the application.

The standard handrailing colours are grey and safety yellow but bespoke colours can be produced on a longer lead time, dependant on quantity. The top handrail can be ergonomically designed and supplied with end caps to suit. A tubular mid rail and kick plate is available for safety. Easily assembled on-site with simple hand tools Kite also offers a pre-fabrication service for supplying sections of 1m or 1.5m lengths.

The FRP handrail vertical posts are 50mm x 50mm square fibreglass pultruded profiles generally secured by either base mounted foot fixings or side mounted foot fixings.




E. SALES@KITEGROUPLTD.COM | WWW.KITEGROUPLTD.COM . 0131 333 4413 19 Bankhead Drive, Sighthill Industrial Estate, Edinburgh, EH11 4DW ch, Cheshire CW11 3HL

HEAVY DUTY HANDRAILING




Components:



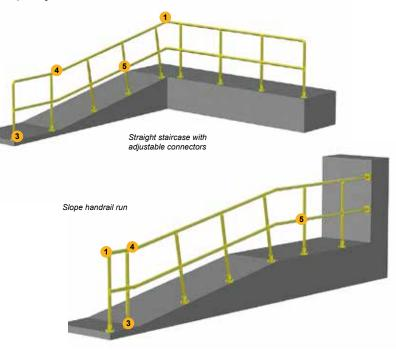


Typical ground level install to protect pedestrians from trenchs and to protect glass



Kite' fibreglass Heavy Duty Handrail System is manufactured using 50mm tubular components for high strength, durable and low maintenance operation. With highly engineered precision compression moulded push fix fittings, it can be fitted with ease on-site using simple hand held tools or supplied prefabricated. It is ideal for protecting and identifying hazardous storage areas, fuel tanks, chemical stores, bunds, high voltage areas, platform and walk way edges etc and is designed to withstand 0.74KN Heavy Load classification at up to 1.5m spans.

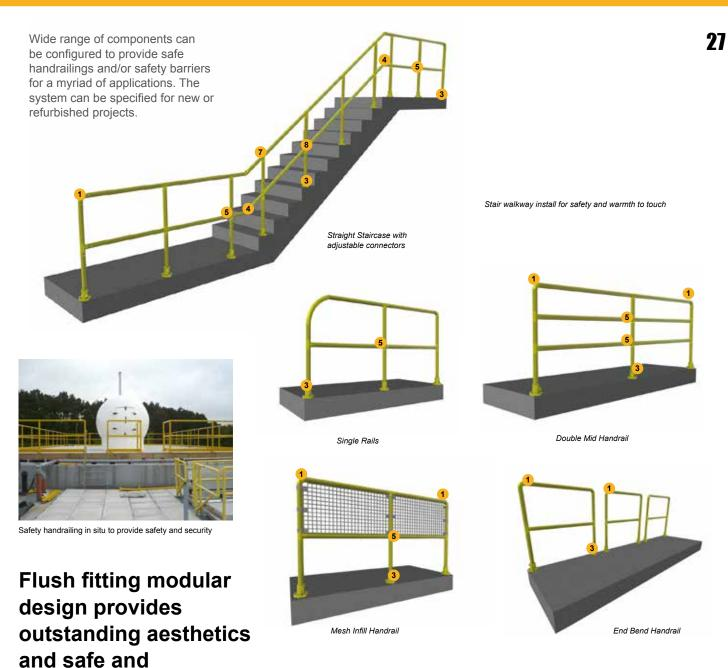
The FRP Heavy Duty Handrail vertical posts are 50mm diameter fibreglass pultruded round profiles, generally secured by either base mounted foot fixings or side mounted foot fixings and being warm to touch, non-sparking and aesthetically pleasing.



NB: Other connectors available, please see our Technical Manual.



HEAVY DUTY HANDRAILING



Fire retardant and non-corrosive qualities crucial for difficult to read installations



comfortable operation









ANTI-SLIP SHEETS & STAIR TREADS



GRP Flat Sheet and Tread Covers are a precision engineered anti-slip sheet and stair tread designed to provide a sure-footed and safe solution for installation over an existing surface. The integral bonded grit produces a long lasting and hardwearing surface ideal for slippery walking surfaces such as metal, steel and wood.

Applications

- Public Walkways
- Ship Decks
- Stairs and Landings
- Railway
- Raised Walkways

Features

- Anti-Slip Surface
- Economical
- Through Surface Installation
- Standard Cutting Equipment
- **Chemical Resistant**





Hi-visibility tread cover nosing provides pedestrian safety

Benefits

- Reduces Slips, Trips And Falls
- Can Cover Large Areas
- **Cover Existing Flooring**
- Self Installation
- Heavy Industrial Application



Product	Length (mm)	Width (mm)	Nosing Depth (mm)	Panel Weight	Weight/ sqm	Colour
4.8mm Anti-Slip Sheet	3000	1000	n/a	32.5	10.82	Yellow, Grey, Green
4.8mm Anti-Slip Sheet	2440	1220	n/a	32.5	10.82	Yellow, Black
4.8mm Tread Cover	3660	345	40	5.1	1.68	Black & Yellow Black & White

Anti-Slip sheet for landings and Tread Covers for stair treads

















29





Over the past 7 years I have found Kite to be a competitive, reliable, flexible and competent supplier with a very pleasant and friendly workforce.

SENIOR PROJECT ENGINEER Large Energy Group



Kite provide our business with excellent support; their work is always first class and I can confidently recommend them as a solid, reliable supplier and experts in their field.

> DIRECTOR Large Manufacturer of Metal Structures



Kite have delivered consistently on large batches of products within tight lead times, and always provide a helpful and friendly service.

> **PROJECT MANAGER** Large Fabricator supplying Offshore & Marine Industries







×









Kite also supply a comprehensive range of:

- **BALL STANCHIONS**
- **OPEN MESH FLOORING & TREADS**
- FABRICATED HANDRAIL
- **CLAMP FITTINGS**
- WELDABLE HANDRAIL COMPONENTS
- KICK PLATE
- ROOF EDGE PROTECTION
- **CRASH BARRIERS**
- TECHNO POLYMER FLEXIBLE PROTECTION SYSTEMS









